

Gluchowska Marta Kwasniewski Slawomir Dalpadado Padmini Ingvaldsen Randi Olszewska Anna Beszczynska-Möller Agnieszka

Institute of Oceanology, Polish Academy of Sciences Sopot, Poland

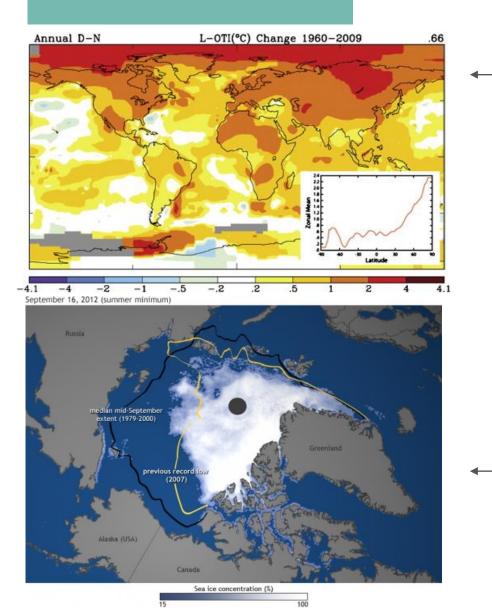
Institute of Marine Research Bergen, Norway

no POL-NOR/202006/10/2013 Atlantic Water Pathways to the Arctic

POLISH-NORWEGIAN RESEARCH PROGRAMME

norway

INTRODUCTION - study motivation -



Anomalies in annual mean surface air temperature for the period 1960-2009

from http://www.arctic.noaa.gov

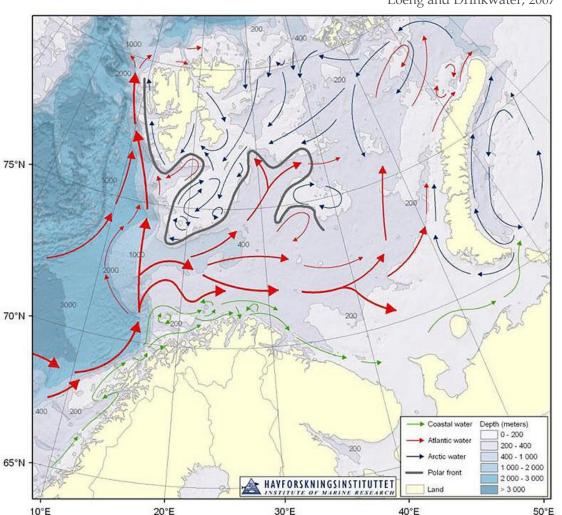
Arctic amplification :

an integral characteristic of the global climate system with many causes operating on different time and space scales

Arctic sea ice: 2012 record low 18% smaller than previous record, nearly 50 percent below average

from NSIDC at nsidc.org/data/seaice_index

INTRODUCTION - study motivation -



Loeng and Drinkwater, 2007


Atlantic water:

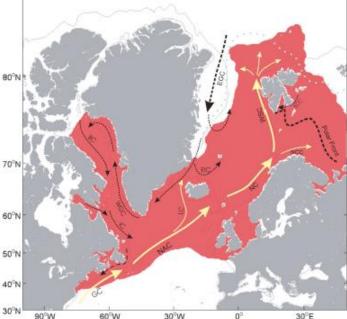
- provides the principal contribution of salt and sensible heat and matter to the Arctic Ocean
- has a complex two-branched structure

Farm Strait branch - deep, the inflow of heat into the Arctic Ocean: 26-50 TW

Barents Sea branch – shallow, the inflow of heat into the Arctic Ocean - negligible

INTRODUCTION - study motivation -





Zooplankton

- o links pelagic primary producers and top consumers
- plays important roles in biogeochemical cycles, including carbon cycle
- can be used as indicator of climate change in marine environment

Calanus finmarchicus:

- dominates the mesozooplankton biomass in many regions in the northern North Atlantic
- is a principal food for carnivore zooplankton, planktivorous fish and fish larvae

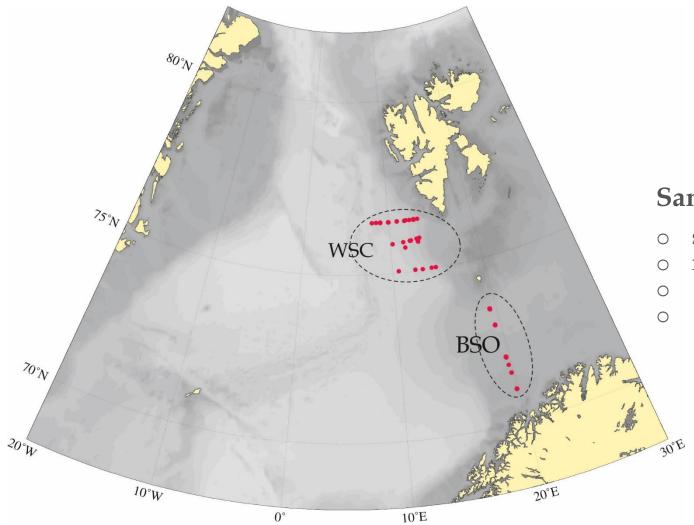


The main goal of the study was to evaluate the impact of the complex AW flow in the Fram Strait and Barents Sea branches on zooplankton transport, with focus on *Calanus (Calanus finmarchicus)*

The main questions were:

- What are the differences in zooplankton between the Fram Strait and the Barents Sea Opening branches?
- How does the inter-annual variability of the Atlantic Water advection influences the zooplankton?

METHODS - sampling design -

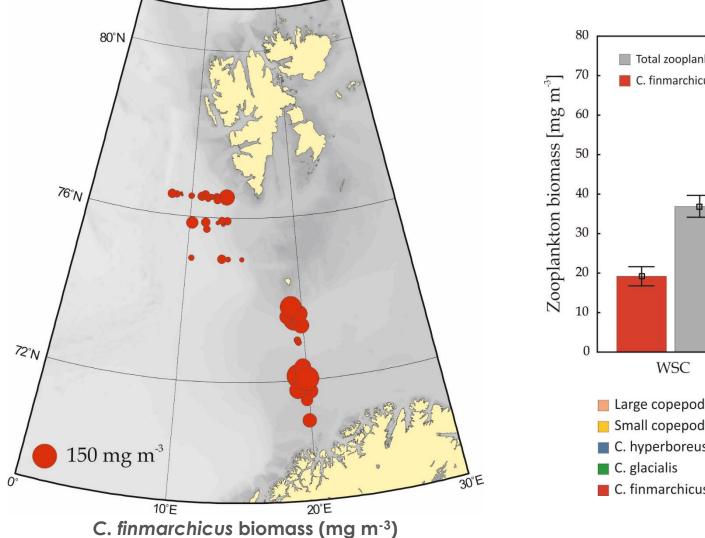


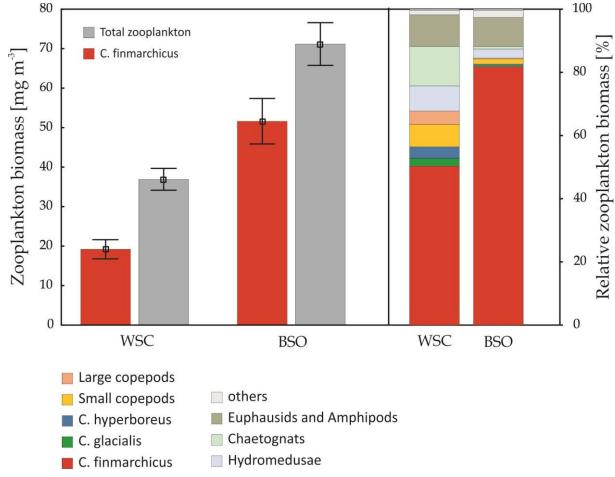
Sample collection:

- 0
- summers of 2001 2014 (June) research cruises of IO PAN and IMR Ο
- Ο
- WP2 180 µm net epipelagial zone Ο



WSC vs. BSO – spatial patterns of zooplankton variability

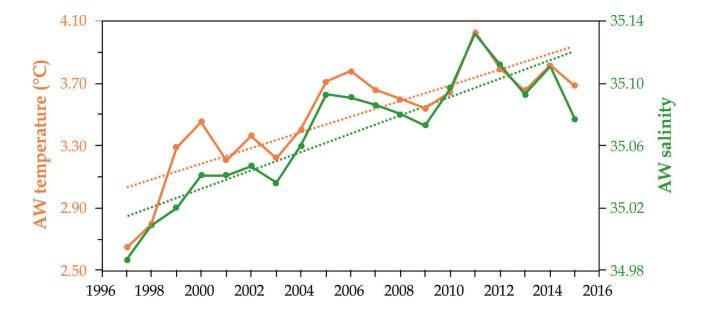


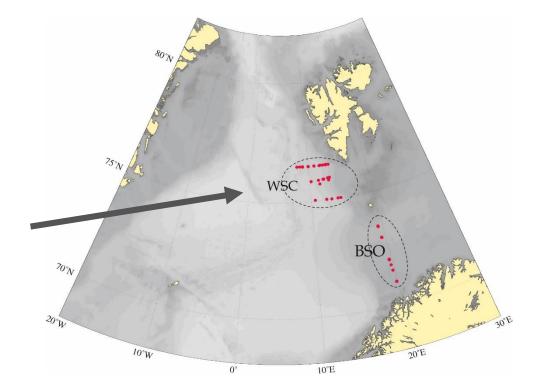


WSC- inter-annual variability of hydrographic characteristics

Mean AW temperature and salinity at section 76°30'N

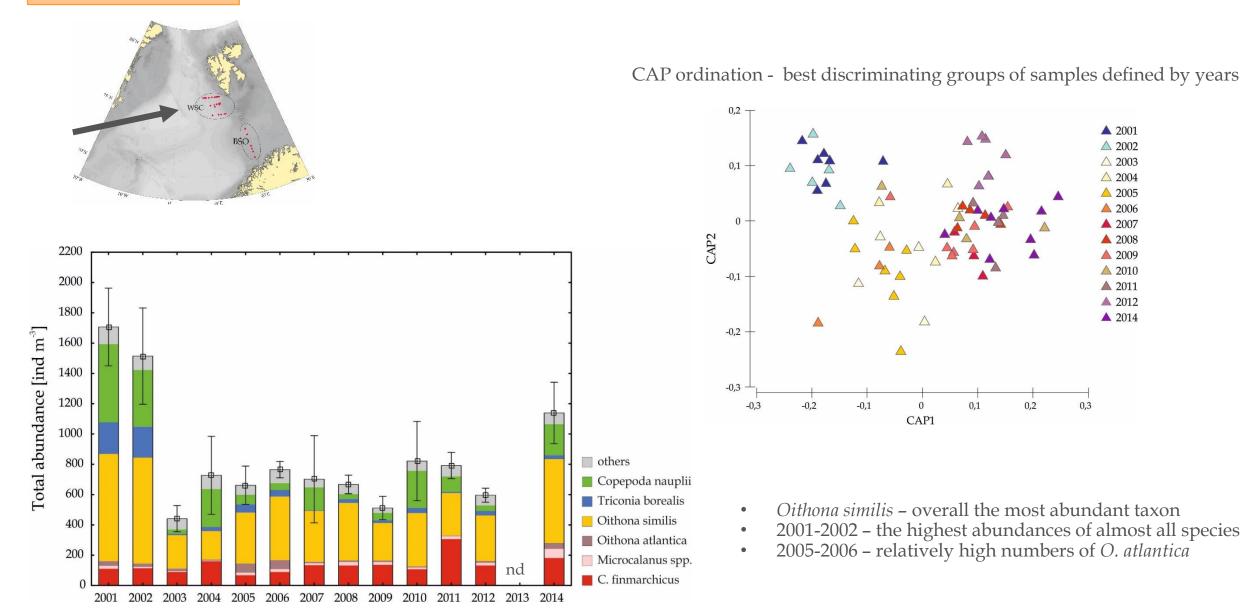
RESULTS



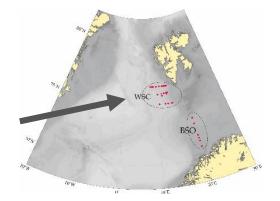


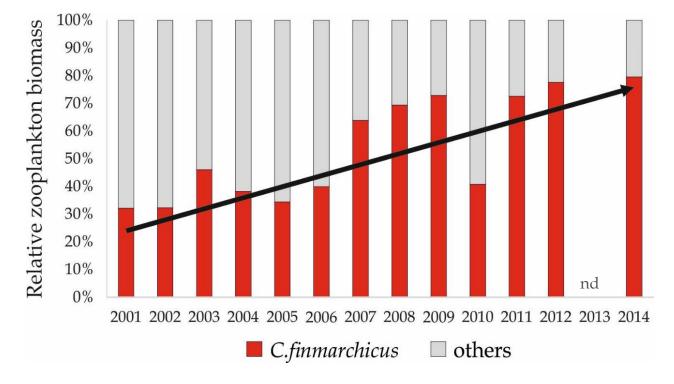
AW: T>2C and 27.7>SigmaTheta>27.97 (after Rudels et al. 2005)

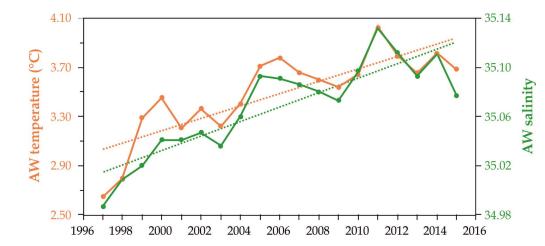
WSC- inter-annual variability of zooplankton community



WSC- inter-annual variability in relative biomass of *C. finmarchicus*

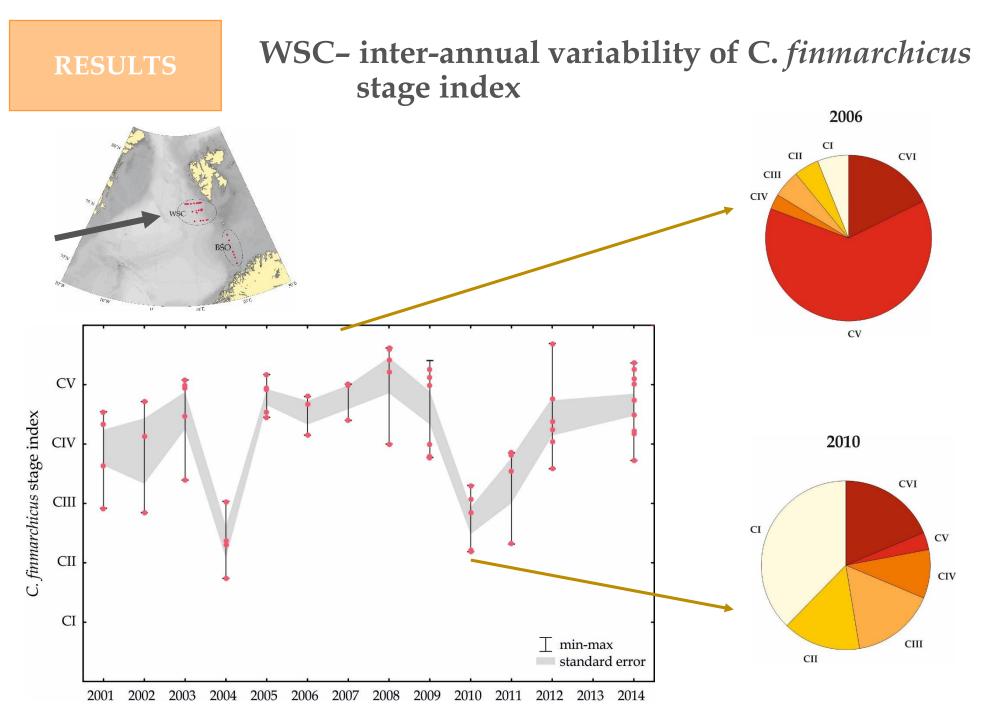


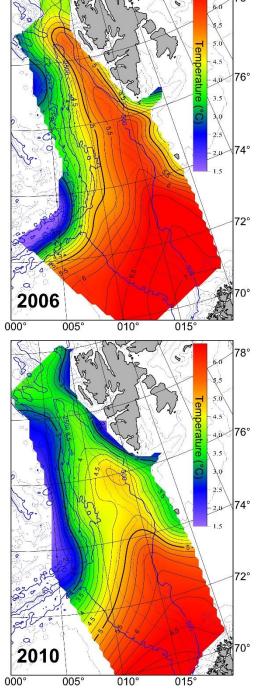




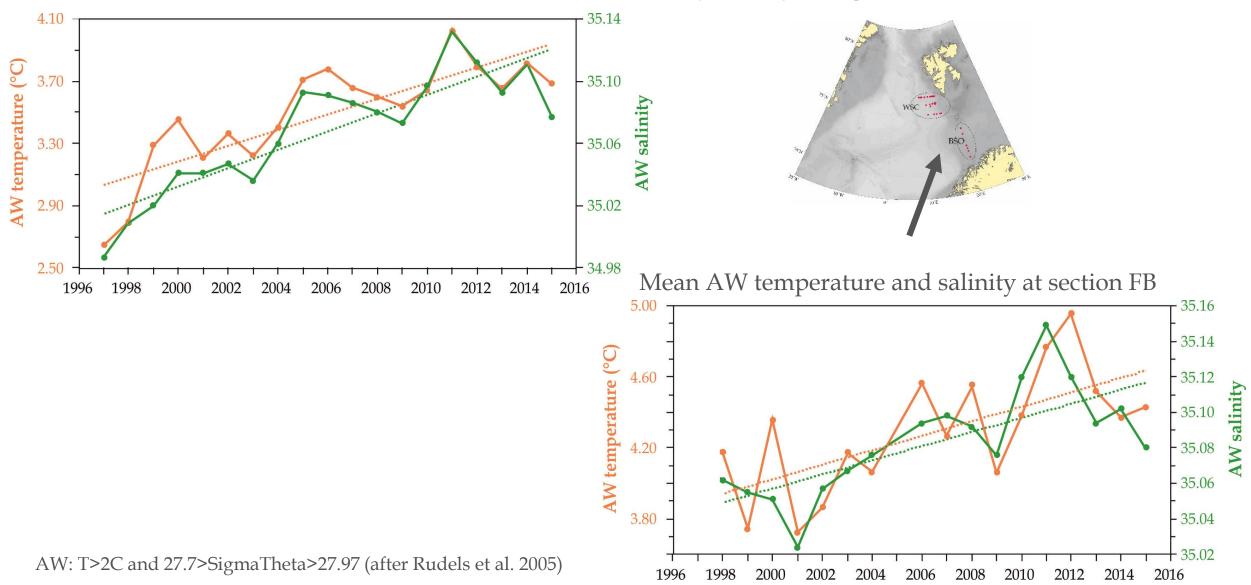
2001-2014 - a smooth change towards the dominance of boreal species

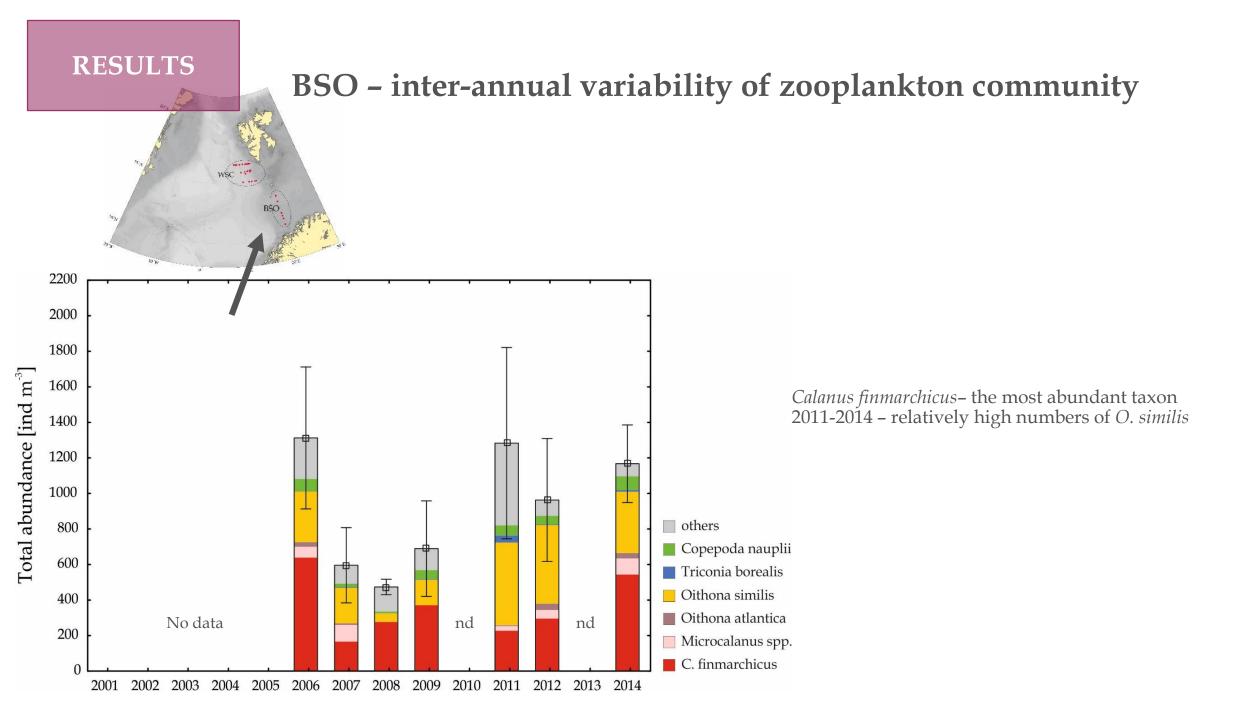
Results are consistent with the findings of Weydmann et al. 2014

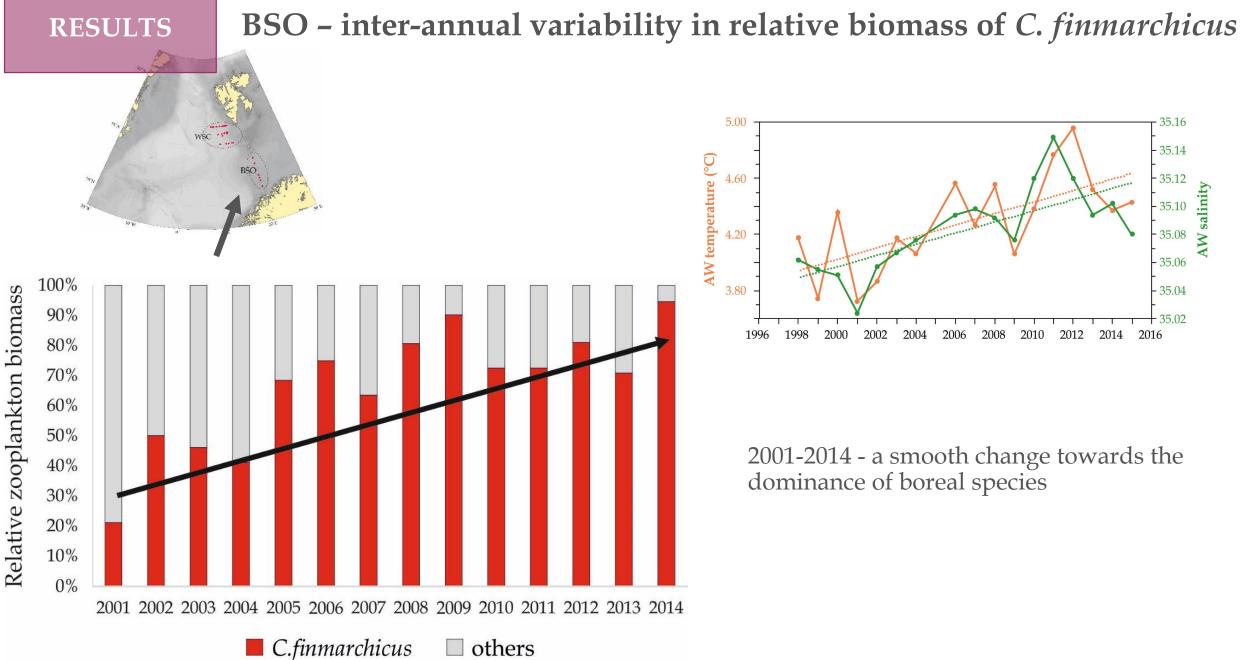


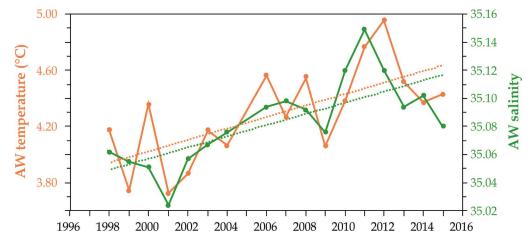


BSO – inter-annual variability of hydrographic characteristics

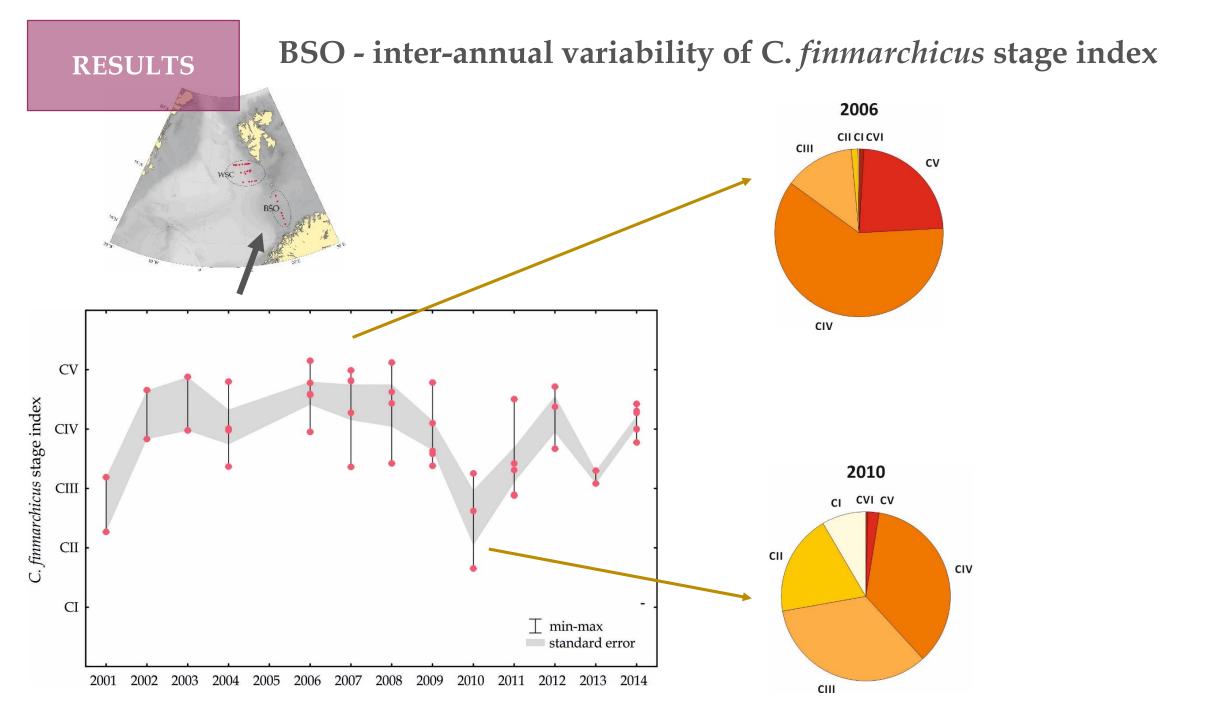






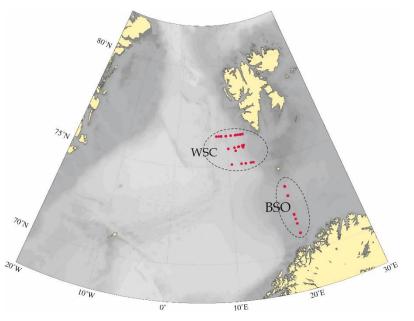


2001-2014 - a smooth change towards the dominance of boreal species



ATLANTIC ZOOPLANKTON JOURNEY TO THE ARCTIC OCEAN: HOW TO GET THERE?

WSC vs. BSO



During the study period the Atlantic Water temperature and salinity in both branches, showed a noticeable increase, however in an oscillating manner.

The most important zooplankton community components, in terms of numbers, was *Oithona similis* in the WSC region and *C. finmarchicus* in the BSO area.

The main biomass components of the studied zooplankton were copepods and *C. finmarchicus* predominating.

The gradual change in hydrography was reflected in changes in zooplankton biomass structure and the development of key zooplankton component – *C. finmarchicus*.

Increasing proportion of boreal zooplankton supports the notion of an ongoing 'Atlantification'



ATLANTIC ZOOPLANKTON JOURNEY TO THE ARCTIC OCEAN: HOW TO GET THERE?

CONCLUSIONS

the way of transport of *Calanus* species with different branches of the AW flow does not have well unequivocal effect on species abundance

but

the interannual variability of AW advection influences species distributions, composition and development.